# Are Americans Ready for a Female President?

A Closer Look at Public Support for a Female Presidential Candidate, 1972-2010

•••

Rosalie Moss

#### Introduction

February 2020: women make up 23.7% of the 116th United States Congress, 28.9% of all statewide elective executive offices across the country, and 20.0% of U.S. state legislators (CAWP, 2020). There has never been a female U.S. President.

Why are women so underrepresented in political office?

#### Theories

- **1. Incumbency Advantage:** incumbents have an electoral advantage, and most incumbents are male.
- 2. Self-Confidence: Women are less likely than men to believe that they are qualified to run for office.
- **3. Traditional Gender Roles:** many Americans still believe in traditional gender roles, which deem that women belong in the home.
- **4. Gender Bias:** female candidates are perceived by the public as less qualified than male candidates, regardless of actual qualifications.

## Research Question

How has support by party and gender for qualified female presidential candidates changed from 1972 to 2010?

#### Literature Review

#### **Existing scholarship suggests that:**

- Increased female labor participation rates are strongly correlated with increased support for female representation in government.
- Having women in political office makes those being represented more likely to support female political representation.
- Support for female candidates tends to be higher among women than among men.
- Democratic women have higher levels of support than Republican women for female political representation.

#### Data and Methods

**Data:** Public opinion data set conducted for The National Data Program for the Social Sciences at the National Opinion Research Center of the University of Chicago.

**Survey Question:** "If your party nominated a woman for President, would you vote for her if she were qualified for the job?"

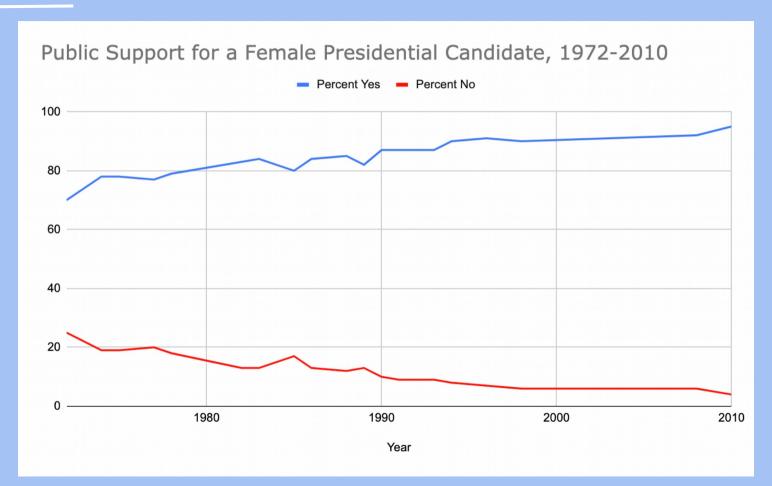
**Survey Respondents:** Nationally representative sample of U.S. adults; the number of participating respondents varied from year to year, ranging from 895 to 1920.

### |Hypotheses

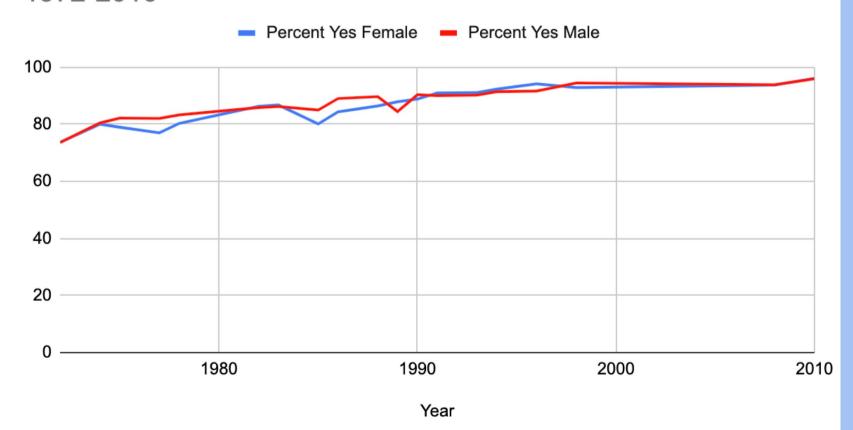
Public support for female representation...

- 1. Has increased over the 40 years being studied (1972-2010).
- 2. Is higher among women than among men.
- 3. Is higher among Democratic women than among Republican women.

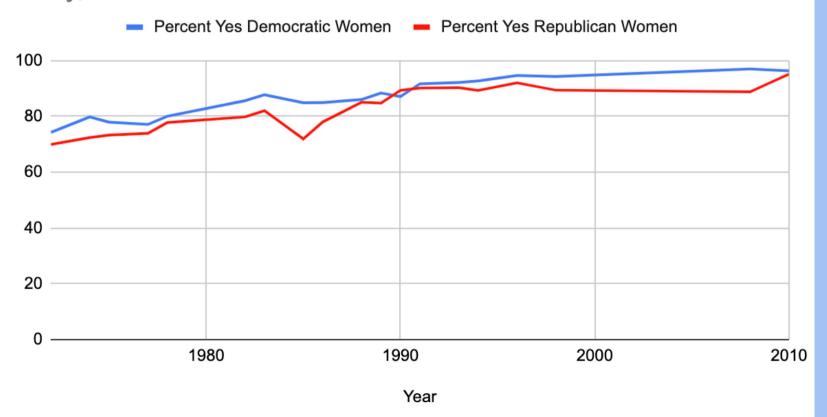
#### Results



## Support for a Female Presidential Candidate by Gender, 1972-2010



# Support for Female Presidential Candidate Among Women by Party, 1972-2010



## Summary of Findings

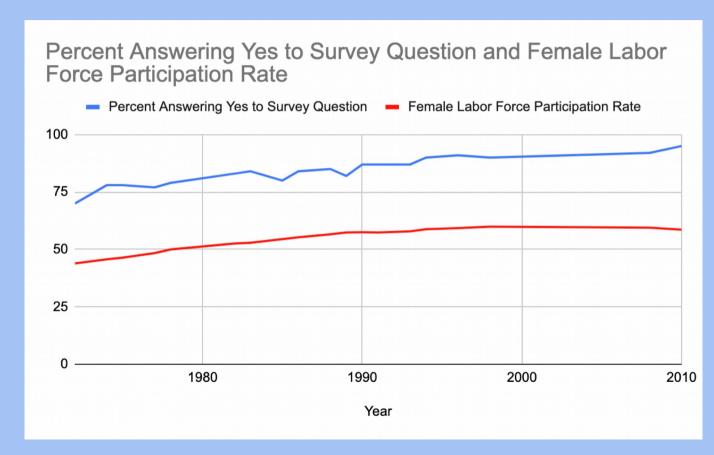
1. Overall support for a qualified female presidential candidate increased from 1972 to 2010.

2. Support for a qualified female presidential candidate was roughly equal among men and women in every year examined.

3. Support for a qualified female presidential candidate was slightly higher among Democratic

The first hypothesis—that public support for female candidates has increased in the period from 1972 to 2010
—is supported by the data.

The data suggests that there is a correlation between public support for a female presidential candidate and female labor force participation rate, and between public support for a female



The second hypothesis, that support for a female presidential candidate will be higher among women than among men in most years from 1972 to 2010, is not supported by the data.

#### Potential Explanations:

- Sexism and beliefs about traditional gender roles have eroded among men at a faster rate than they have among women
- Social desirability bias: survey respondents answer questions in a way they deem socially acceptable or appropriate, rather than with an honest answer.
- Acquiescence bias: respondents agree with statements or questions in a survey regardless of their content.

The third hypothesis—that support for a female presidential candidate is higher among Democratic women than among Republican women—is supported by the data, although the difference in support between the two groups is minimal.

But the trends do not support my hypothesis that the difference between Democratic women and Republican women in support for a qualified female presidential candidate became sharper beginning in the mid-1980s.

If public support for a qualified female presidential candidate is so high, then why have we never had a female president?

#### Conclusion

The continued prevalence of sexism in determining vote choice in presidential elections suggests that the American people are not as willing to vote for a female candidate as they say they are.

#### Why?

- Due to social desirability bias and acquiescence bias, respondents might not answer survey questions truthfully.
- It is possible that a large percentage of the public would support a qualified female presidential candidate in theory as shown by the data—but not in practice.
- Subconscious biases might prevent respondents from voting

#### Conclusion: 2016 Presidential Election

Evidence from the 2016 elections indicates that sexism and gender bias, either consciously or subconsciously, continue to play a large role in presidential elections.

Although political party identification was the strongest predictor of vote choice, high levels of hostile sexism and traditional views about a woman's role served as very strong predictors of voting for Trump.

It is evident that sexist notions about women played a large role in explaining why Hillary Clinton lost the 2016 presidential election.

Support for a qualified female presidential candidate might be strong on paper, but in reality,

#### Conclusion: Implications for the Future

Regardless, the fact that public support for a qualified female presidential candidate has risen dramatically over the forty years being studied is significant and is a positive sign for the future of female political representation.

If these trends continue, then perhaps the day we finally elect a woman as U.S. president is not too far off.

## Sources

- Becker, Amanda. "Record Number of Women Candidates Is Changing Dynamics of 2020 U.S. Presidential Race." *Reuters*, June 26, 2019. <a href="https://www.reuters.com/article/us-usa-election-women-idUSKCN1TR2OF">https://www.reuters.com/article/us-usa-election-women-idUSKCN1TR2OF</a>.
- Broockman, D.E., "Do Female Politicians Empower Women to Vote or Run for Office? A Regression Discontinuity Approach," Electoral Studies (2013), <a href="http://Dx.Doi.Org/10.1016/j.Electstud.2013.10.002">http://Dx.Doi.Org/10.1016/j.Electstud.2013.10.002</a>."
- Burden, Barry C. and Ono, Yoshikuni and Yamada, Masahiro, Reassessing Public Support for a Female President (September 19, 2016). Available at SSRN: <a href="https://ssrn.com/abstract=2901548">https://ssrn.com/abstract=2901548</a> or <a href="https://dx.doi.org/10.2139/ssrn.2901548">https://ssrn.com/abstract=2901548</a>
- Cassese, Erin C., Tiffany D. Barnes, and Mirya Holman. "Analysis | How 'Hostile Sexism' Came to Shape Our Politics." Washington Post, (2018). Accessed March 19, 2020.
  - https://www.washingtonpost.com/news/monkey-cage/wp/2018/10/02/who-supports-kavanaugh-after-last-weeks-angry-hearings-our-research-helps-explain/

÷

- Chamorro-Premuzic, Tomas. "As Long as We Associate Leadership with Masculinity
  - Women Will Be Overlooked." Harvard Business Review, March 8, 2019.
  - https://hbr.org/2019/03/as-long-as-we-associate-leadership-with-masculinity-women-will-be-overlooked.
  - Cohn, D'Vera, Gretchen Livingston, and Wendy Wang. "Public Views on Moms Staying at Home vs. Working," Pew Research Center's Social & Demographic Trends Project. April 8, 2014.
    - https://www.pewsocialtrends.org/2014/04/08/chapter-4-public-views-on-staying-at-home-vs-working/

e Paola, Maria, Vincenzo Scoppa, and Rosetta Lombardo. "Can Gender Quotas Break down Negative Stereotypes? Evidence from Changes in Electoral Rules." *Journal of Public Economics* 94, no. 5–6 (June 2010): 344–53. https://doi.org/10.1016/j.jpubeco.2010.02.004.

Dittmar, Kelly. "Why Scaling Up Women's Political Representation Matters." *Gender Watch 2018* (blog), November 16, 2018. <a href="http://www.genderwatch2018.org/scaling-womens-political-representation-matters/">http://www.genderwatch2018.org/scaling-womens-political-representation-matters/</a>.

CONGRESS," 56.

https://cawp.rutgers.edu/sites/default/files/resources/representationmatters.pdf

Dovi, Suzanne, "Political Representation", *The Stanford Encyclopedia of Philosophy* (Fall 2018 Edition), Edward N. Zalta (ed.), URL = <a href="https://plato.stanford.edu/archives/fall2018/entries/political-representation/">https://plato.stanford.edu/archives/fall2018/entries/political-representation/</a>>.

Ford, Deanna and Pande, Rohini. "Gender Quotas and Female Leadership," (2011), 1-44.

<a href="https://siteresources.worldbank.org/INTWDR2012/Resources/7778105-1299699968583/7786210-1322671773271/Pande-Gender-Ouotas-April-2011.pdf">https://siteresources.worldbank.org/INTWDR2012/Resources/7778105-1299699968583/7786210-1322671773271/Pande-Gender-Ouotas-April-2011.pdf</a>

Hilln, Taryn. "Here's Every Wildly Sexist Moment from the 2016 Presidential Election," (2016). Business Insider. Accessed March 23, 2020. https://www.businessinsider.com/heres-every-wildly-sexist-moment-from-the-2016-presidential-election-2016-11.

Knuckey, Jonathan. "I Just Don't Think She Has a Presidential Look': Sexism and Vote Choice in the 2016 Election\*." *Social Science Quarterly* 100, no. 1 (2019): 342–58. <a href="https://doi.org/10.1111/ssqu.12547">https://doi.org/10.1111/ssqu.12547</a>.

Ondercin, Heather L., and Susan Welch. "Comparing Predictors of Women's Congressional Election Success: Candidates, Primaries, and the General Election." *American Politics Research* 37, no. 4 (July 1, 2009): 593–613. <a href="https://doi.org/10.1177/1532673X08325198">https://doi.org/10.1177/1532673X08325198</a>.

- Schwindt-Bayer, Leslie A., and William Mishler. "An Integrated Model of Women's Representation." *The Journal of Politics* 67, no. 2 (2005): 407–28. https://doi.org/10.1111/j.1468-2508.2005.00323.x.
- NPR.org. "Sexism Is Out In The Open In The 2016 Campaign. That May Have Been Inevitable," (2016). Accessed March 23, 2020 <a href="https://www.npr.org/2016/10/23/498878356/sexism-is-out-in-the-open-in-the-2016-campaign-that-may-have-been-inevitable.">https://www.npr.org/2016/10/23/498878356/sexism-is-out-in-the-open-in-the-2016-campaign-that-may-have-been-inevitable.</a>
- "Social Desirability." In *Encyclopedia of Survey Research Methods*. 2455 Teller Road, Thousand Oaks California 91320 United States of America: Sage Publications, Inc., 2008. <a href="https://doi.org/10.4135/9781412963947.n537">https://doi.org/10.4135/9781412963947.n537</a>.
- U.S. Bureau of Labor Statistics. "Labor Force Participation Rate for Women in the United States (DISCONTINUED)." FRED, Federal Reserve Bank of St. Louis, January 1, 1970. <a href="https://fred.stlouisfed.org/series/USALFPWNA">https://fred.stlouisfed.org/series/USALFPWNA</a>.
- "U.S. Census Bureau QuickFacts: United States," (2019). Accessed March 10, 2020. https://www.census.gov/quickfacts/fact/table/US/LFE046218.
- Warner, Judith, Nora Ellmann, and Diana Boesch. "The Women's Leadership Gap." Center for American Progress (2018). Accessed March 12, 2020. <a href="https://www.americanprogress.org/issues/women/reports/2018/11/20/461273/womens-leadership-gap-2/">https://www.americanprogress.org/issues/women/reports/2018/11/20/461273/womens-leadership-gap-2/</a>.
- CAWP. "Women in Elective Office 2020," June 12, 2015. https://www.cawp.rutgers.edu/women-elective-office-2020.
- CAWP. "Women Presidential and Vice Presidential Candidates: A Selected List," June 30, 2015. <a href="https://cawp.rutgers.edu/levels-of-office/women-presidential-and-vice-presidential-candidates-selected-list">https://cawp.rutgers.edu/levels-of-office/women-presidential-and-vice-presidential-candidates-selected-list</a>.
- Women in the States. "Women's Labor Force Participation," The Institute for Women's Policy Research (2014). Accessed March 11, 2020. <a href="https://statusofwomendata.org/earnings-and-the-gender-wage-gap/womens-labor-force-participation/">https://statusofwomendata.org/earnings-and-the-gender-wage-gap/womens-labor-force-participation/</a>.